The 3rd Japan- Indonesia Rectors' Conference - Education Collaboration -



Hisataka Moriwaki, MD, PhD President Gifu University

November 5th, 2015 Sapporo, JAPAN



Year of Foundation: 1949

- Faculty of Education: Gifu Normal School (1873)
- Faculty of Regional Studies : Faculty of General Education (1965)
- School of Medicine : Gifu Prefectural Women's Medical College (1944)
- Faculty of Engineering : Gifu Prefectural Higher Technical School (1942)
- Faculty of Applied Biological Sciences : Gifu Agricultural and Forestry College (1923)

All faculties have master course graduate schools. School of Medicine and Faculty of Engineering have doctor course graduate schools. United graduate schools for doctor's degree are available in Drug Discovery/Medical Information Sciences, Agricultural Science, and Veterinary Medicine.

Total number of students counts approximately 8,000. Foreign students and researchers/scientists were 604 in the year 2014.

Our future vision towards the year 2025 Our mission is to produce **GIFU UNIVERSITY** "Learning, Exploring, and Contributing" Graduates from the campus "where students learn and develop themselves". Gifu University associated with the community Education Research Cultivating highly skilled Developing research as the professionals base of excellent Globalization Teach for Japan as an education system area unit Promoting internationalization with the advantages of our education and research Contribution **Reform in personnel Reform by the** to the and salary system **President Governance** community

Promoting "Center of Community"

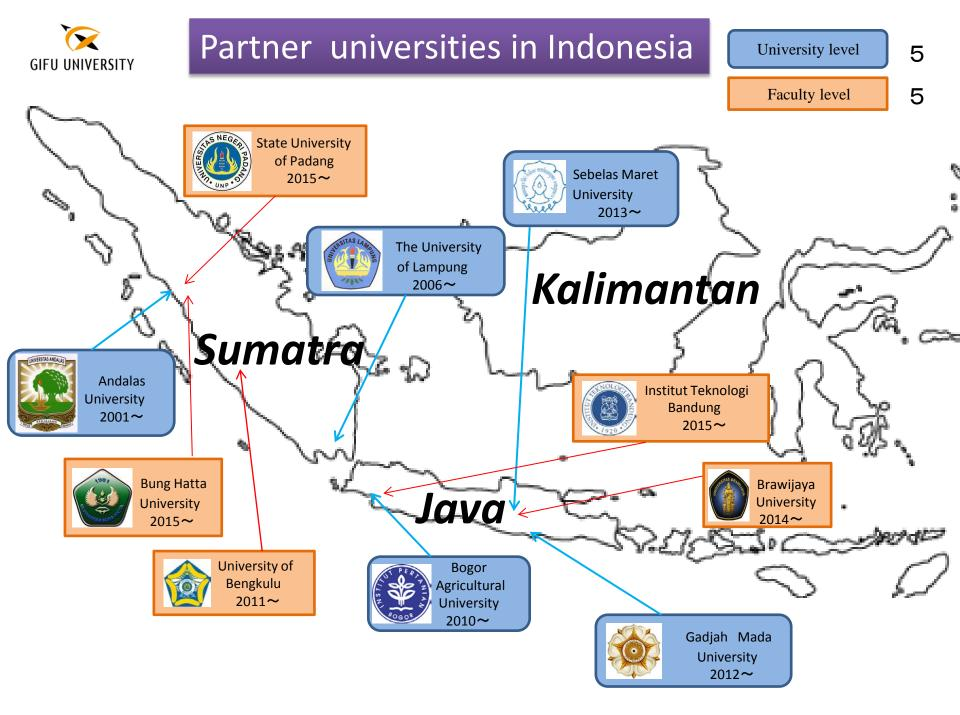
Our future vision towards the year 2025

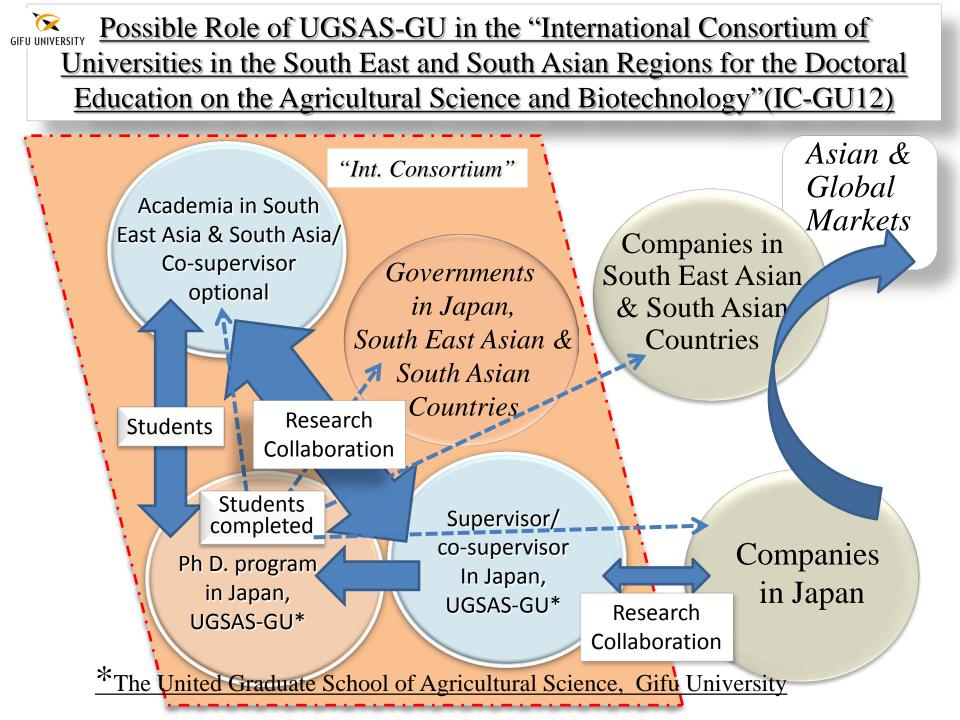
GIFU UNIVERSITY

Approaches & Efforts:

- Improving educational system of studying together for Japanese and international students
- Establishment of the Degree Program for Overseas Students (English-only program)
- Introduction of fall admissions on the master's degree program and early graduation system for undergraduate students
- Organizing the system for international students and employment support
- Support for overseas business expansion of both Japanese and foreign companies

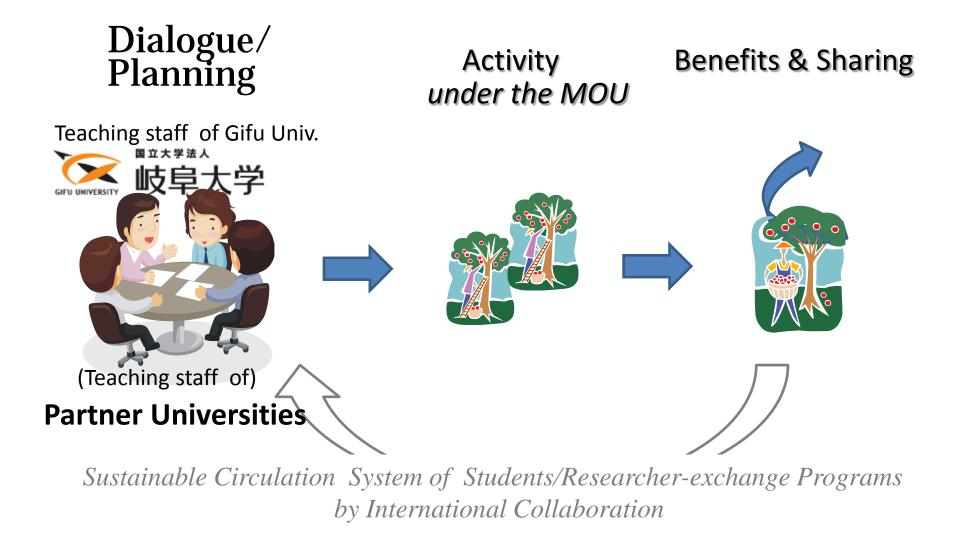






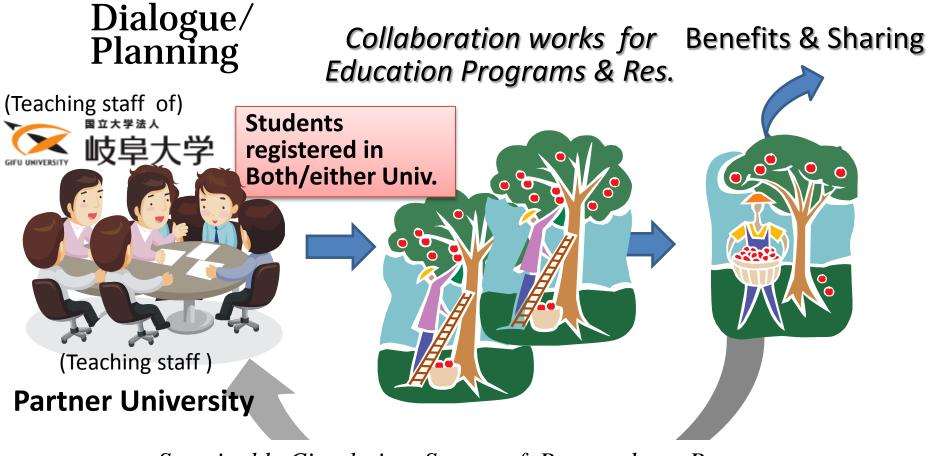


International Collaboration between both Universities for Studentexchange & the Research : Conventional type of the Collaboration



GIFU UNIVERSITY

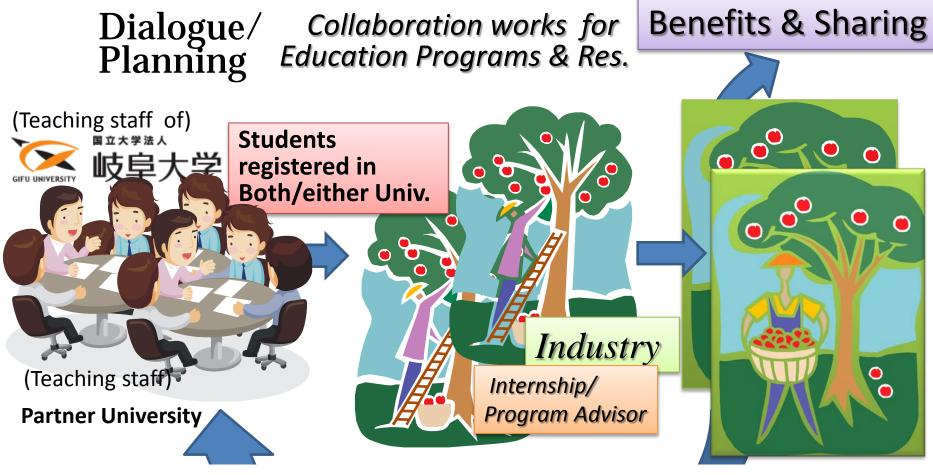
^{Som} <u>Possible International Collaboration between both</u> <u>Universities in the Postgraduate Education Programs</u>



Sustainable Circulation System of Postgraduate Programs by International Collaboration



<u>New Type of International Collaboration between both</u> <u>Universities in the Postgraduate Education Programs</u>



Sustainable Circulation System of Postgraduate Programs by International Collaboration

Academic Activities of Indonesian students



Lecture by Edwina Zainal at Gifu Municipal Yonan Junior High School





Group discussion by students in Global Environment Social Studies

Gifu University Rearing Program for Basin Water Environmental Leaders(BWEL):

BWEL Program was selected by Japanese Government in 2009. The aim of the rearing program is to foster environmental leaders who can precisely understand the extremely serious problems that developing countries face in the basin water environment in a multidirectional field of vision, and can design and enforce strategic solution measures and preventive approaches for the occurrence of new problems.

Gifu University Global Environment and Energy Course(GU-GLEE) was established to nurture highly-educated professionals who can serve as future leaders in solving environmental and energy problems both globally and locally. All lectures and seminars on cutting-edge technologies in environmental and energy engineering are conducted in English. In addition, students are required to take part in internship programs. International students are placed in good-standing Japanese companies.



Lecture by Dwi Priyo Ariyanto (D3)



Lecture by Denny Helard (Andalas University)



NING C MONT



BETW



The 3rd UGSAS-GU Symposium

Gifu University Office in

Gifu University Office in Sebelas Maret University

Field study at the Great Giant Pineapple Company(GGPC)

IPB Collaboration



State University of Padang